# OFFICE OF CLINICAL PHARMACOLOGY REVIEW

NDA: 204426	Submission Dates: 6/21/2012, 9/11/2012, and 9/27/2012	
Brand Name:	MINASTRIN 24 Fe	
Generic Name:	Norethindrone acetate (NA) / Ethinyl estradiol (EE) / Ferrous fumarate (Fe)	
Clinical Pharmacology Primary Reviewer:	Chongwoo Yu, PhD	
Clinical Pharmacology Secondary Reviewer:	Myong-Jin Kim, PharmD	
OCP Division:	Division of Clinical Pharmacology 3 (DCP-3)	
OND Division:	Division of Reproductive and Urologic Products (DRUP)	
Sponsor:	Warner Chilcott Company, LLC	
Submission Type:	Original / 505(b)(1)	
Formulation, Strength, and Dosing Regimen	Capsule, 1 mg NA/20 µg EE for 24 days followed by 75 mg Fe for 4 days (28 day regimen), Daily oral administration	
Indication:	Prevention of pregnancy	

An Optional Inter-Division Clinical Pharmacology Briefing was held on Wednesday, December 12, 2012. The attendees were as follows: C. Yu, H.Y. Ahn, M-J Kim, L. Lee, H. Kim, L. Li, D. Davis, Y. Pan, and P. Duan.

# **Table of Contents**

Tab	ole of Contents	1
1	Executive Summary	
1.1	Recommendation	
1.2	Post-marketing Requirements or Commitments	
1.3	Summary of Important Clinical Pharmacology Findings	
2	Question Based Review	
2.1	General Attributes	6
2.2	General Clinical Pharmacology	
2.3	Intrinsic Factors	
2.4	Extrinsic Factors	14
2.5	General Biopharmaceutics	14
2.6	Bioanalytical Methods	14
3	Detailed Labeling Recommendations	
4	Appendices	
4.1	Individual Study Reviews	
4.2	Office of Scientific Investigations Consult Report	34
4.3	Clinical Pharmacology Filing Memo	

# 1 Executive Summary

The Sponsor submitted a 505(b)(1) new drug application (NDA) to seek approval of MINASTRIN 24 Fe (norethindrone acetate [NA] / ethinyl estradiol [EE] capsule) for prevention of pregnancy. MINASTRIN 24 Fe is a combined oral contraceptive (COC) consisting of one capsule containing 1 mg NA and 20 µg EE taken orally once a day for 24 days followed by one 75 mg ferrous fumarate (Fe) capsule taken orally once a day for 4 days to facilitate a 28 day regimen. The proposed regimen is the same as the approved regimen for Sponsor's Loestrin<sup>®</sup> 24 Fe (NA/EE tablets and Fe tablets) which received approval as a COC on February 17, 2006 under NDA 021871.

(b) (4

In this current NDA, the Sponsor submitted 3 Clinical Pharmacology studies including a pivotal bioequivalence (BE) study (Study PR-00810) using Loestrin® 24 as a reference listed drug (RLD) and a food effect study (Study PR-06011). These 2 studies (i.e., Studies PR-00810 and PR-06011) were conducted with the to-be-marketed (TBM) formulation. One additional Clinical Pharmacology study, Study PR-00910 (relative bioavailability [BA] study), was conducted using a non-TBM formulation and it was not reviewed.

For the pivotal BE study (Study PR-00810), a formal consult to the Office of Scientific Investigations (OSI) was made for inspections of the clinical and bioanalytical study sites.

## 1.1 Recommendation

The Office of Clinical Pharmacology (OCP)/Division of Clinical Pharmacology 3 (DCP-3) has reviewed NDA 204426 submitted on June 21, 2012, September 11, 2012, and September 27, 2012. The overall Clinical Pharmacology information submitted to support this NDA is acceptable provided that a satisfactory agreement is reached regarding the labeling language.

# 1.2 Post-marketing Requirements or Commitments

None

# 1.3 Summary of Important Clinical Pharmacology Findings

MINASTRIN 24 Fe provides a 28 day COC regimen as the following:

- One oval, transparent, pale yellow capsule containing 1 mg NA and 20  $\mu g$  EE once daily for 24 days
- Followed by one oval, opaque, maroon capsule containing 75 mg Fe once daily for 4 days.

# **Pivotal BE Assessment:**

BE between MINASTRIN 24 Fe capsules and Loestrin® 24 Fe tablets was established in a 2-way crossover study (Study PR-00810) in 38 healthy, non-smoking, premenopausal females following a single dose administration under a fasting condition. For both norethindrone (NE) and EE, the 90% confidence intervals (CI) were within the BE limits of 80.00-125.00% for AUC $_{tldc}$ , AUC $_{nf}$ , and C $_{max}$  (Tables 1 and 2).

**Table 1**: Summary of BE Analysis Results of NE PK Parameters Following a Single Dose of a MINASTRIN 24 Fe Capsule (Test) or a WC2061 Tablet (Reference) (Study PR-00810; N=38)

Parameter	Geometric Mean		LSM Ratio x 100	90% CI
	Test	Reference	(Test/Reference)	
AUC <sub>0-tldc</sub> (pg·hr/mL)	38711	42500	91.1	87.4-94.9
AUC <sub>inf</sub> (pg·hr/mL)	39399	43128	91.4	87.6-95.3
C <sub>max</sub> (pg/mL)	8588	8014	107.2	100.0-114.9

Test: One MINASTRIN 24 Fe capsule (1 mg NA / 20 µg EE; Formulation: (b) (4)

Reference: One Loestrin<sup>®</sup> 24 Fe tablet (1 mg NA / 20 μg EE; Formulation: WC2061)

LSM: Least-square means

**Table 2**: Summary of BE Analysis Results of EE PK Parameters Following a Single Dose of a MINASTRIN 24 Fe Capsule (Test) or a WC2061 Tablet (Reference) (Study PR-00810: N=38)

with the filter 2:10 cupone (1000) of with executive (1000) (5000) filt 50010; 11 50)				
Parameter	Geometric Mean		LSM Ratio x 100	90% CI
	Test	Reference	(Test/Reference)	
AUC <sub>0-tldc</sub> (pg·hr/mL)	503.2	520.5	96.7	92.1-101.6
AUC <sub>inf</sub> (pg·hr/mL) <sup>a</sup>	576.7	580.4	99.4	94.2-104.8
$C_{max}$ (pg/mL)	59.1	64.5	91.7	86.8-97.0

Test: One MINASTRIN 24 Fe capsule (1 mg NA / 20 µg EE; Formulation: (b) (4

Reference: One Loestrin<sup>®</sup> 24 Fe tablet (1 mg NA / 20 µg EE; Formulation: WC2061)

# **Absorption:**

Following a single dose oral administration of MINASTRIN 24 Fe under a fasting condition, plasma NE and EE concentrations increased until  $T_{max}$  were reached at 0.7-4 hours and decreased over the remainder of the sampling period. Mean (SD) pharmacokinetics (PK) parameters of NE and EE are summarized in Tables 3 and 4.

**Table 3**: Mean (SD) Plasma PK Parameters of NE Following a Single Dose of a MINASTRIN 24 Fe Capsule (Study PR-00810; N=38)

Parameter	NE
AUC <sub>0-tldc</sub> (pg·hr/mL)	42474.0 (19476.2)
AUC <sub>inf</sub> (pg·hr/mL)	43175.2 (19729.4)
C <sub>max</sub> (pg/mL)	9255.0 (3339.6)
$T_{max} (hr)^a$	1.1 (0.7-4.0)
$t_{1/2}$ (hr)	9.2 (2.6)

<sup>&</sup>lt;sup>a</sup> Median (minimum-maximum)

**Table 4**: Mean (SD) Plasma PK Parameters of EE Following a Single Dose of a MINASTRIN 24 Fe Capsule (Study PR-00810; N=38)

	( )
Parameter	EE
AUC <sub>0-tldc</sub> (pg·hr/mL)	523.6 (146.0)
AUC <sub>inf</sub> (pg·hr/mL)	597.0 (171.7) <sup>b</sup>
C <sub>max</sub> (pg/mL)	61.9 (20.2)
$T_{max} (hr)^a$	2.0 (1.0-4.0)
t <sub>1/2</sub> (hr)	13.5 (7.5) <sup>b</sup>

<sup>&</sup>lt;sup>a</sup> Median (minimum-maximum)

## Food Effect

In a 2-way crossover study (Study PR-06011) in 24 healthy, non-smoking, premenopausal females,  $C_{max}$  values were decreased by 35% and 34% for NE and EE, respectively, and median  $T_{max}$  values were delayed by 2 hours and 1.5 hours for NE and EE, respectively, when MINASTRIN 24 Fe capsules were administered with a high fat and high calorie meal. However, the 90% CIs for NE and EE AUC were within the BE limits of 80.00-125.00% indicating that the extent of NE and EE absorption was not affected by administration with food (Tables 5 and 6).

LSM: Least-square means

<sup>&</sup>lt;sup>a</sup> N=32 as a terminal phase rate constant could not be determined for 4 subjects who received the Test treatment and 2 subjects who received the Reference treatment

<sup>&</sup>lt;sup>b</sup> N=34 as a terminal phase rate constant could not be determined for 4 subjects

**Table 5**: Summary of the Assessment of Food Effect on NE PK Parameters Following a Single Dose of a MINASTRIN 24 Fe Capsule with Food (Test) or without Food (Reference) (Study PR-06011; N=24)

a min mis film (2.11 o cupsulo min focu (1000) of minous focu (1000-1000) (2000) film (2.11 o colif; 1.72.)				
Parameter	Geometric Mean		LSM Ratio x 100	90% CI
	Test	Reference	(Test/Reference)	
AUC <sub>0-tldc</sub> (pg·hr/mL)	49242	42961	114.6	108.8-120.8
AUC <sub>inf</sub> (pg·hr/mL)	50488	43886	115.0	109.3-121.11
C <sub>max</sub> (pg/mL)	5548	8491	65.3	53.9-79.3

LSM: Least-square means

**Table 6**: Summary of the Assessment of Food Effect on EE PK Parameters Following a Single Dose of a MINASTRIN 24 Fe Capsule with Food (Test) or without Food (Reference) (Study PR-06011; N=24)

Parameter	Geometric Mean		LSM Ratio x 100	90% CI
	Test	Reference	(Test/Reference)	
AUC <sub>0-tldc</sub> (pg·hr/mL)	568.4	600.1	94.7	89.1-100.8
AUC <sub>inf</sub> (pg·hr/mL) <sup>a</sup>	703.5	705.7	99.7	91.7-108.3
C <sub>max</sub> (pg/mL)	38.3	57.6	66.5	57.5-76.8

LSM: Least-square means

## Distribution, Metabolism, and Excretion

No new distribution, metabolism, and excretion studies were conducted with MINASTRIN 24 Fe. Distribution, metabolism, and excretion of NE and EE are expected to be the same as those from Loestrin<sup>®</sup> 24 Fe. The Sponsor is proposing to use the information regarding NE and EE distribution, metabolism, and excretion from Loestrin<sup>®</sup> 24 Fe for labeling.

# **Drug-Drug Interactions (DDI):**

No new DDI studies were conducted with MINASTRIN 24 Fe. The Sponsor is proposing to use the information used regarding DDI from Loestrin<sup>®</sup> 24 Fe for labeling.

# **Use in Specific Populations:**

- Pediatric use: No pediatric studies were conducted with MINASTRIN 24 Fe. The Sponsor's pediatric waiver request is pending from the Pediatric Review Committee's (PeRC) approval. This is scheduled to be discussed on February 13, 2013.
- Renal or hepatic impairment: No studies were conducted in patients with renal or hepatic impairment. MINASTRIN 24 Fe is contraindicated for liver tumors or liver disease.

## **Bioanalytical Methods:**

Acceptance criteria and method performance for NE and EE concentration measurements are in compliance with the Agency's *Bioanalytical Method Validation Guidance* and the bioanalytical methods are acceptable.

Human plasma samples were analyzed using a validated gas chromatography-mass spectrometry (GC-MS) method for the determination of NE and EE concentrations in the pivotal BE study (Study PR-00810) and the food effect study (Study PR-06011). Incurred sample reanalysis (ISR) was conducted on approximately 5.3% and 5.0% of the study samples in the pivotal BE study and food effect study, respectively. Approximately 90% and 80% of the NE ISR results from the pivotal BE study and food effect study, respectively, and 84% and 84% of the EE ISR results from the pivotal BE study and food effect study, respectively, met the acceptance criteria of being within  $\pm 20\%$  of the original reported concentration value for at least 67% of the ISR samples.

An OSI consult requesting inspections of the clinical and bioanalytical sites of the pivotal BE study was made on August 17, 2012. There were no significant objectionable issues identified

<sup>&</sup>lt;sup>a</sup> N=20 as a terminal phase rate constant could not be determined for 1 subject who received the Test treatment and 3 subjects who received the Reference treatment

and the Form FDA 483 was not issued. Details of the OSI inspection findings can be found in Dr. Michael Skelly's OSI consult review dated December 11, 2012 in DARRTS. See Appendix Section 4.2 of this review.

# 2 **Ouestion Based Review**

# 2.1 General Attributes

# 2.1.1 What is MINASTRIN 24 Fe and what is its active pharmacological ingredient?

MINASTRIN 24 Fe provides a 28 day COC regimen consisting of one yellow capsule that contains the active ingredients (i.e., NE and EE) taken daily for 24 days, followed by one maroon placebo capsule taken daily for 4 days.

- 24 oval, transparent, pale yellow capsules each containing 1 mg NA and 20 µg EE
- 4 oval, opaque, maroon capsules each containing 75 mg Fe

Each yellow capsule also contains the following inactive ingredients: sesame oil, linoleoyl polyoxylglycerides, DL- $\alpha$ -tocopherol, dehydrated alcohol, gelatin, sorbitol, and glycerin.

Each maroon capsule contains Fe, soybean oil, lecithin, yellow beeswax, gelatin, sorbitol, glycerin, FD&C Blue No. 1, FD&C Red No. 40, and titanium dioxide. The Fe capsules do not serve any therapeutic purpose.

The chemical name of NA is [19-Norpregn-4-en-20-yn-3-one, 17-(acetyloxy)-, (17 $\alpha$ )-] and the empirical formula is  $C_{22}H_{28}O_3$ . The structural formula is shown in Figure 1.

Figure 1: Structural Formula of NA

The chemical name of EE is [19-Norpregna-1,3,5(10)-trien-20-yne-3,17-diol, (17 $\alpha$ )-] and the empirical formula is  $C_{20}H_{24}O_2$ . The structural formula is shown in Figure 2.

Figure 2: Structural Formula of EE

# 2.2 General Clinical Pharmacology

# 2.2.1 What is the relevant Clinical Pharmacology information submitted in this NDA?

This NDA contains the following:

• Draft product label in physician labeling rule (PLR) format

- Information on the composition of drug products used in the clinical studies
- Full clinical study reports of 3 Clinical Pharmacology studies
- Bioanalytical study reports and method validation reports
- Request of waiver for pediatric studies

The Clinical Pharmacology studies submitted to this NDA are summarized in the Table 7 below.

Table 7: Summary of Clinical Pharmacology Studies

Study	Objective	Population	Dosing Regimen	Design
PR-00810	Pivotal BE	40 healthy, nonsmoking,	Treatment A: MINASTRIN 24 Fe capsule	Open label, single dose,
TBM formulation		premenopausal females	Treatment B: Loestrin® 24 Fe tablet	two treatment, two-way
		(18-35 yrs)	Both treatments were single dose under fasting	crossover study
PR-06011	Food	26 healthy, nonsmoking,	Treatment A: MINASTRIN 24 Fe capsules with food	Open label, single dose,
TBM formulation	Effect	premenopausal females	Treatment B: MINASTRIN 24 Fe capsules without food	two treatment, two-way
		(18-45 yrs)	Both treatments were single dose	crossover study
PR-00910	Relative	40 healthy, nonsmoking,	Treatment A: (b) (4) capsule	Open label, single dose,
Non-TBM	BA	premenopausal females	Treatment B: Loestrin® 24 Fe tablet	two treatment, two-way
formulation		(18-45 yrs)	Both treatments were single dose	crossover study
MINASTRIN 24	Fe refers to th	ne TBM product (formulat	ion: (b) (4) and (b) (4) refers to an earlier	development

MINASTRIN 24 Fe refers to the TBM product (formulation:

(b) (4) refers to an earlier development

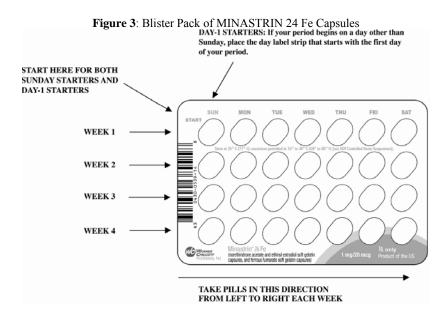
formulation (non-TBM formulation).

#### 2.2.2 What is the proposed mechanism of action?

COCs lower the risk of becoming pregnant primarily by suppressing ovulation. Other possible mechanisms may include cervical mucus changes that inhibit sperm penetration and endometrial changes that reduce the likelihood of implantation.

#### 2.2.3 What are the administration instructions and dosing regimen?

MINASTRIN 24 Fe capsules are to be taken orally at the same time every day. MINASTRIN 24 Fe capsules must be taken in the order directed on the blister pack (Figure 3). The MINASTRIN 24 Fe pill pack has 24 "active" yellow pills to be taken for 24 days, followed by 4 "inactive" maroon pills to be taken for the next 4 days (28 day regimen).



MINASTRIN 24 Fe capsules should not be skipped or taken at intervals exceeding 24 hours. MINASTRIN 24 Fe capsules may be administered without regard to meals.

# 2.2.4 Is BE between MINASTRIN 24 Fe capsules and Loestrin® 24 Fe tablets established adequately?

Yes. BE between MINASTRIN 24 Fe capsules and Loestrin® 24 Fe tablets regarding both NE and EE was established in a 2-way crossover study (Study PR-00810) in 38 healthy, non-smoking premenopausal females (age: 18-35 years; body mass index [BMI]: 19.0-29.9 kg/m²).

In each of the 2 treatment periods, subjects received a single dose of one of the following Test or Reference treatments according to the randomization schedule following an overnight fasting of at least 8 hours:

- Test: One MINASTRIN 24 Fe capsule (1 mg NA / 20 μg EE; Formulation:
- Reference: One Loestrin<sup>®</sup> 24 Fe tablet (1 mg NA / 20 μg EE; Formulation: WC2061)

All capsules/tablets were administered orally with 240 mL ambient-temperature water. Fasting continued for at least 4 hours following drug administration, after which a standardized lunch was served. Water was allowed *ad libitum* until 1 hour pre-dose and beginning 1 hour after drug administration. Treatment periods were separated by at least 14 days. Blood samples were collected at pre-dose and for 60 hours post-dose in each treatment period for PK characterization.

## BE Analysis for NE:

The 90% CIs for the difference between the Test (MINASTRIN 24 Fe capsule) and Reference (WC2061 tablet) least-square means (LSM) with respect to NE for the parameters  $C_{max}$ ,  $AUC_{0-tldc}$ , and  $AUC_{inf}$  using natural log transformed data were within the BE limits of 80.00-125.00%. The BE analysis results for NE are summarized in Table 8 below.

**Table 8**: Summary of BE Analysis Results of NE PK Parameters Following a Single dose of a MINASTRIN 24 Fe Capsule (Test) or a WC2061 Tablet (Reference) (Study PR-00810; N=38)

Parameter	Geometric Mean		LSM Ratio x 100	90% CI
	Test	Reference	(Test/Reference)	
AUC <sub>0-tldc</sub> (pg·hr/mL)	38711	42500	91.1	87.4-94.9
AUC <sub>inf</sub> (pg·hr/mL)	39399	43128	91.4	87.6-95.3
$C_{max}$ (pg/mL)	8588	8014	107.2	100.0-114.9

Test: One MINASTRIN 24 Fe capsule (1 mg NA / 20 μg EE; Formulation: (b) (4) Reference: One Loestrin® 24 Fe tablet (1 mg NA / 20 μg EE; Formulation: WC2061)

# BE Analysis for EE:

The 90% CIs for the difference between the Test (MINASTRIN 24 Fe capsule) and Reference (WC2061 tablet) LSM with respect to EE for the parameters  $C_{max}$ ,  $AUC_{0-tldc}$ , and  $AUC_{inf}$  using natural log transformed data were within the BE limits of 80.00-125.00%. The BE analysis results for EE are summarized in Table 9 below.

**Table 9**: Summary of BE Analysis Results of EE PK Parameters Following a Single dose of a MINASTRIN 24 Fe Capsule (Test) or a WC2061 Tablet (Reference) (Study PR-00810; N=38)

Parameter	Geometric Mean		LSM Ratio x 100	90% CI
	Test	Reference	(Test/Reference)	
AUC <sub>0-tldc</sub> (pg·hr/mL)	503.2	520.5	96.7	92.1-101.6
AUC <sub>inf</sub> (pg·hr/mL) <sup>a</sup>	576.7	580.4	99.4	94.2-104.8
C <sub>max</sub> (pg/mL)	59.1	64.5	91.7	86.8-97.0

Test: One MINASTRIN 24 Fe capsule (1 mg NA / 20 μg EE; Formulation: (b) (4) Reference: One Loestrin® 24 Fe tablet (1 mg NA / 20 μg EE; Formulation: WC2061)

<sup>&</sup>lt;sup>a</sup> N=32 as a terminal phase rate constant could not be determined for 4 subjects who received the Test treatment and 2 subjects who received the Reference treatment

It should be noted that the analysis for EE  $AUC_{inf}$  was performed using N=32 subjects as a terminal phase rate constant could not be determined for 4 subjects who received the Test treatment and 2 subject who received the Reference treatment. These 6 subjects were excluded from the BE analysis based on  $AUC_{inf}$ . Excluded subjects were Subjects 505011, 505016, 505019, and 505039 from the Test treatment and Subjects 505005 and 505020 from the Reference treatment.

Details of the pivotal BE study can be found in Appendix Section 4.1.1 of this review.

# 2.2.5 What are the PK parameters of NE and EE following a single dose oral administration of a MINASTRIN 24 Fe capsule?

Following a single dose oral administration of a MINASTRIN 24 Fe capsule under fasting condition, plasma NE and EE concentrations increased until  $T_{max}$  were reached at 0.7-4 hours and decreased over the remainder of the sampling period. Mean (SD) PK parameters of NE and EE are summarized in Tables 10 and 11.

**Table 10**: Mean (SD) Plasma PK Parameters of NE Following a Single Dose of a MINASTRIN 24 Fe Capsule (Study PR-00810; N=38)

·	( )
Parameter	NE
AUC <sub>0-tldc</sub> (pg·hr/mL)	42474.0 (19476.2)
AUC <sub>inf</sub> (pg·hr/mL)	43175.2 (19729.4)
C <sub>max</sub> (pg/mL)	9255.0 (3339.6)
$T_{max} (hr)^a$	1.1 (0.7-4.0)
$t_{1/2}$ (hr)	9.2 (2.6)

<sup>&</sup>lt;sup>a</sup> Median (minimum-maximum)

**Table 11**: Mean (SD) Plasma PK Parameters of EE Following a Single Dose of a MINASTRIN 24 Fe Capsule (Study PR-00810; N=38)

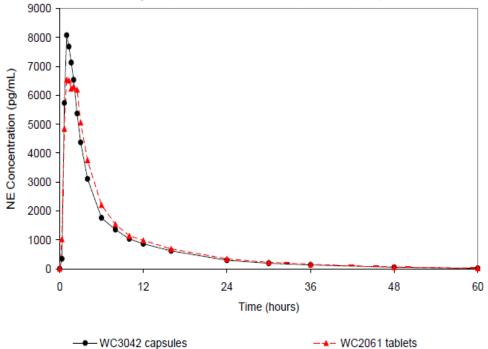
Parameter	EE
AUC <sub>0-tldc</sub> (pg·hr/mL)	523.6 (146.0)
AUC <sub>inf</sub> (pg·hr/mL)	597.0 (171.7) <sup>b</sup>
C <sub>max</sub> (pg/mL)	61.9 (20.2)
$T_{max} (hr)^a$	2.0 (1.0-4.0)
$t_{1/2}$ (hr)	13.5 (7.5) <sup>b</sup>

<sup>&</sup>lt;sup>a</sup> Median (minimum-maximum)

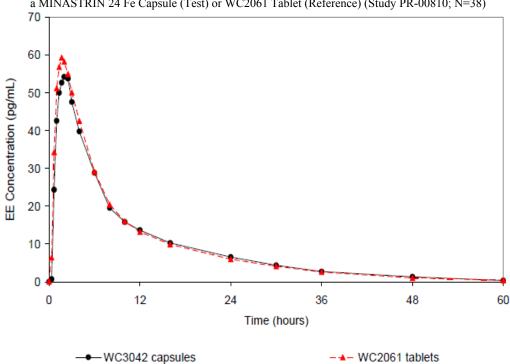
The obtained mean concentration-time profiles for NE and EE are presented in Figures 4 and 5, respectively.

<sup>&</sup>lt;sup>b</sup> N=34 as a terminal phase rate constant could not be determined for 4 subjects; Excluded subjects: 505011, 505016, 505019, and 505039.

**Figure 4**: Mean NE Plasma Concentration-Time Profiles Following a Single Dose of a MINASTRIN 24 Fe Capsule (Test) or WC2061 Tablet (Reference) (Study PR-00810; N=38)



**Figure 5**: Mean EE Plasma Concentration-Time Profiles Following a Single Dose of a MINASTRIN 24 Fe Capsule (Test) or WC2061 Tablet (Reference) (Study PR-00810; N=38)



# 2.2.6 Did food intake affect the PK of NE and EE?

Yes. When MINASTRIN 24 Fe capsules were administered with a high fat and high calorie meal, the median  $T_{max}$  values were delayed by 2 hours and 1.5 hours for NE and EE, respectively, and  $C_{max}$  values were decreased 35% and 34% for NE and EE, respectively. However, food intake did not affect the AUCs of NE and EE as the 90% CIs were within the BE limits of 80.00-125.00% indicating that the extent of NE and EE absorption was not affected by administration with food.

Sponsor conducted a food effect study to assess the effect of food on the BA of NE and EE following oral administration of MINASTRIN 24 Fe capsules. This was a single-center, open-label, randomized, balanced, 2-treatment, 2-period, 2-sequence crossover study that was conducted in 26 healthy, non-smoking, premenopausal females (age: 18-45 years; BMI: 19.0-29.9 kg/m²). All subjects received Test (fed) and Reference (fasting) treatments orally with 240 mL ambient-temperature water following an overnight fasting of at least 10 hours.

The results for the assessment of food effect on NE and EE PK are summarized in Tables 12 and 13 below.

**Table 12**: Summary of NE PK Parameters following a Single dose of a MINASTRIN 24 Fe Capsule with Food (Test) or without Food (Reference) (Study PR-06011; N=24)

a WitNASTKIN 24 Te Capsule with 1 ood (Test) of without 1 ood (Reference) (Study 1 R-00011, N-24)					
Parameter	Geometric Mean		LSM Ratio x 100	90% CI	
	Test	Reference	(Test/Reference)		
AUC <sub>0-tldc</sub> (pg·hr/mL)	49242	42961	114.6	108.8-120.8	
AUC <sub>inf</sub> (pg·hr/mL)	50488	43886	115.0	109.3-121.11	
C <sub>max</sub> (pg/mL)	5548	8491	65.3	53.9-79.3	

**Table 13**: Summary of EE PK Parameters following a Single dose of a MINASTRIN 24 Fe Capsule with Food (Test) or without Food (Reference) (Study PR-06011; N=24)

Parameter	Geometric Mean		LSM Ratio x 100	90% CI
	Test	Reference	(Test/Reference)	
AUC <sub>0-tldc</sub> (pg·hr/mL)	568.4	600.1	94.7	89.1-100.8
AUC <sub>inf</sub> (pg·hr/mL) <sup>a</sup>	703.5	705.7	99.7	91.7-108.3
$C_{max}$ (pg/mL)	38.3	57.6	66.5	57.5-76.8

<sup>&</sup>lt;sup>a</sup> N=20 as a terminal phase rate constant could not be determined for 1 subject who received the Test treatment and 3 subjects who received the Reference treatment

The analysis for EE AUC<sub>inf</sub> was performed using N=20 subjects as a terminal phase rate constant could not be determined for 1 subject who received the Test treatment and 3 subjects who received the Reference treatment. These 4 subjects were excluded from the food effect analysis.

It should be noted that a single dose administration of Loestrin  $^{\circledR}$  24 Fe tablet (RLD) with food decreased the  $C_{max}$  of NE by 11% and increased the NE AUC by 27%. For EE, food decreased the  $C_{max}$  by 30% but did not affect the AUC (i.e., the 90% CI for EE AUC was within the BE limits of 80.00-125.00%). Reference is made to Dr. Myong-Jin Kim's Clinical Pharmacology review under NDA 021871 dated February 17, 2006 in DARRTS.

In addition, the Phase 3 safety and efficacy Study PR-03903 submitted to the original NDA 021871 for Loestrin<sup>®</sup> 24 Fe was conducted without regard to food intake and it is stated that "Loestrin<sup>®</sup> 24 Fe tablets may be administered without regard to meals" under the Dosage and Administration section of the current Loestrin<sup>®</sup> 24 Fe product label. Reference is made to Dr. Daniel Davis' Clinical review under NDA 021871 dated February 17, 2006 in DARRTS.

Arithmetic mean (SD) PK parameters of NE and EE following a single dose of a MINASTRIN 24 Fe capsule with food (Test) or without food (Reference) are summarized in Tables 14 and 15.

**Table 14**: Mean (SD) Plasma PK Parameters of NE Following a Single Dose of a MINASTRIN 24 Fe Capsule with Food (Test) or without Food (Reference) (Study PR-06011; N=24)

Parameter	Test	Reference
AUC <sub>0-tldc</sub> (pg·hr/mL)	52550.8 (19569.4)	46578.8 (18139.4)
AUC <sub>inf</sub> (pg·hr/mL)	53830.4 (19837.6)	47444.8 (18197.0)
C <sub>max</sub> (pg/mL)	6592.1 (3804.2)	9007.1 (3095.1)
$T_{\text{max}} (hr)^a$	3.3 (0.7-10.0)	1.3 (1.0-3.0)
t <sub>1/2</sub> (hr)	11.0 (2.8)	11.0 (3.2)

<sup>&</sup>lt;sup>a</sup> Median (minimum-maximum)

Table 15: Mean (SD) Plasma PK Parameters of EE Following a Single Dose of

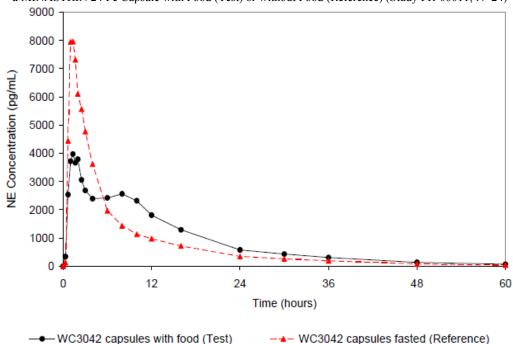
a MINASTRIN 24 Fe Capsule with Food (Test) or without Food (Reference) (Study PR-06011; N=24)

Parameter	Test	Reference
AUC <sub>0-tldc</sub> (pg·hr/mL)	614.6 (261.7)	652.7 (287.9)
AUC <sub>inf</sub> (pg·hr/mL)	781.3 (370.3) <sup>b</sup>	763.5 (366.7) <sup>c</sup>
C <sub>max</sub> (pg/mL)	42.3 (19.3)	59.3 (15.4)
$T_{max} (hr)^a$	3.5 (1.0-12.0) <sup>b</sup>	2.0 (1.3-4.0) <sup>c</sup>
$t_{\frac{1}{2}}(hr)$	19.1 (11.2)	16.9 (8.2)

<sup>&</sup>lt;sup>a</sup> Median (minimum-maximum)

The obtained mean concentration-time profiles for NE and EE are presented in Figures 6 and 7, respectively.

**Figure 6**: Mean NE Plasma Concentration-Time Profiles Following a Single Dose of a MINASTRIN 24 Fe Capsule with Food (Test) or without Food (Reference) (Study PR-06011; N=24)



<sup>&</sup>lt;sup>b</sup> N=23 as a terminal phase rate constant could not be determined for 1 subject who received the Test treatment; Excluded subject: 505201.

<sup>&</sup>lt;sup>c</sup> N=21 as a terminal phase rate constant could not be determined for 3 subjects who received the Reference treatment; Excluded subjects: 505203, 505215, and 505223.

60 50 EE Concentration (pg/mL) 40 30 20 10 0 0 12 24 36 48 60 Time (hours) WC3042 capsules with food (Test) WC3042 capsules fasted (Reference)

**Figure 7**: Mean EE Plasma Concentration-Time Profiles Following a Single Dose of a MINASTRIN 24 Fe Capsule with Food (Test) or without Food (Reference) (Study PR-06011; N=24)

## 2.3 Intrinsic Factors

# 2.3.1 What is the Sponsor's justification of the pediatric waiver request and is it acceptable?

The Sponsor's pediatric waiver request is pending for the Agency's PeRC's approval and it is scheduled to be discussed on February 13, 2013.

No studies were performed in post-pubertal adolescents under the age of 18 under this NDA as well as NDA 021871 for Loestrin® 24 Fe. However, the Sponsor believes that the efficacy and safety of MINASTRIN 24 Fe in post-pubertal adolescents under the age of 18 are expected to be the same as that established in women aged 18 to 35.

The Sponsor requested a full waiver of the requirement for pediatric studies associated with the submission of this NDA. Considering the target population, the Sponsor's request is acceptable from the Clinical Pharmacology standpoint.

# 2.3.2 Did the Sponsor conduct PK studies in population with renal or hepatic impairment?

No. The Sponsor did not conduct studies with MINASTRIN 24 Fe capsules nor Loestrin® 24 Fe (NDA 021871) in patients with renal or hepatic impairment. MINASTRIN 24 Fe capsules are contraindicated for liver tumors and liver disease. Given that the target population is premenopausal women, usage of MINASTRIN 24 Fe in patients with renal or hepatic impairment would be relatively small and therefore, is less of a concern. However, the product label should clearly state that studies in patients with renal or hepatic impairments were not conducted.

# 2.4 Extrinsic Factors

# 2.4.1 Did the Sponsor conduct any DDI studies?

No new DDI studies were conducted with MINASTRIN 24 Fe capsules. The Sponsor is proposing to use the information used regarding DDI from Loestrin<sup>®</sup> 24 Fe for labeling that includes the following information: Drugs or herbal products that induce certain enzymes (for example, cytochrome P450 [CYP] 3A4) may decrease the effectiveness of COCs or increase breakthrough bleeding. Counsel patients to use a back-up or alternative method of contraception when enzyme inducers are used with COCs.

# 2.5 General Biopharmaceutics

# 2.5.1 What is the quantitative composition of the drug products used in the clinical trials of this application?

The composition of the drug product is summarized in the Table 16 below:

**Table 16**: Comparison of the TBM Formulation of MINASTRIN 24 Fe Capsules and Marketed Loestrin® 24 Fe Tablets

		III 24 re Tablets	- 10	
Component	MINASTRIN 24 Fe Capsules (b) (4)		Loestrin® 24 Fe Tablets	
	mg/capsule	% w/w	mg/tablet	% w/w
NA, USP <sup>1</sup>				(b) (4)
EE, USP <sup>1</sup>				
Sesame oil, NF	-			
Linoleoyl polyoxylglycerides, NF (b) (4) (b) (4)				
	-			
Dehydrated alcohol, USP (b) (4	1			
	,			
Total	,			,
	(b) (4)		_	_
2				
3				

Studies PR-00810 and PR-06011 were conducted with the TBM formulation of MINASTRIN 24 Fe capsules.

# 2.6 Bioanalytical Methods

# 2.6.1 Did the Sponsor use validated bioanalytical methods to generate data in the clinical studies?

Yes. Bioanalytical method validation and study reports were submitted for all studies that were reviewed. Acceptance criteria and method performance for NE and EE concentration

measurements are in compliance with the Agency's *Bioanalytical Method Validation Guidance* and the bioanalytical methods are acceptable.

Plasma samples from the BE study (Study PR-00810) and food effect study (Study PR-06011) were analyzed for NE and EE using a validated GC-MS method. ISR was conducted on approximately 5.3% and 5.0% of the study samples from the pivotal BE study and food effect study, respectively. Approximately 90% and 80% of the NE ISR results from the pivotal BE study and food effect study, respectively, and 84% and 84% of the EE ISR results from the pivotal BE study and food effect study, respectively, met the acceptance criteria of being within ±20% of the original reported concentration value for at least 67% of the ISR samples.

An OSI consult requesting inspections of the clinical and bioanalytical sites of the pivotal BE study was made on August 17, 2012. There were no significant objectionable issues identified and the Form FDA 483 was not issued. Details of the OSI inspection findings can be found in Dr. Michael Skelly's OSI consult review dated December 11, 2012 in DARRTS. See Appendix Section 4.2 of this review.

The bioanalytical methods are summarized in Table 17.

Table 17: Summary of Bioanalytical Methods

	2 word 27. Summary of Browner, from 1110 mous					
Study Number	Study Title	Biological	Analyte	Method	Dynamic Range	
		Matrix				
PR-00810	Single Dose BE Study	Plasma	NE	GC-MS	25-25000 pg/mL	
		Plasma	EE	GC-MS	2.5-250 pg/mL	
PR-06011	Food Effect Study	Plasma	NE	GC-MS	25-25000 pg/mL	
		Plasma	EE	GC-MS	2.5-250 pg/mL	

# 3 Detailed Labeling Recommendations

The following Clinical Pharmacology related parts of the Sponsor's proposed label were submitted in this NDA. Strikes are used for deletion and <u>double underline</u> is used for addition for the OCP's preliminary response to the Sponsor's proposal. Please note that Sections illustrated below does not necessarily reflect the entire corresponding Section of the product label.

**Reviewer's Comment**: COC drug class labeling language was adopted from the most recently approved product labels of Beyaz<sup>®</sup> (NDA 022532; current label approved on April 10, 2012) and Natazia<sup>®</sup> (NDA 022252; current label approved on March 14, 2012) as applicable.

# **Full Prescribing Information**

2 DOSAGE AND ADMINISTRATION	ON			
2.1 How to Take Minastrin 24 Fe To achieve maximum contraceptive ef (b) (4) capsule by mouth at the same ti	fectiveness, Minastrin 24 F me every day	TRADENAME must 4) apsules must be taken	be taken exactly as directed. Take on in the order directed on the blister pac	ne (b) (4
Reviewer's Comment: Per	the CMC review 1	team, MINASTRII	N 24 Fe will be referred to	o as
"capsules" not	(b) (4) and cor	rrections should b	pe made throughout the pro	duct

7 DRUG INTERACTIONS

No drug-drug interaction studies were conducted with Minastrin 24 Fe TRADENAME. Consult the labeling of all concurrently-used drugs to obtain further information about interactions with hormonal contraceptives or the potential for enzyme alterations.

label accordingly (other applicable parts of the product label are not shown).

Combined Oral Contraceptives  (b) (4)	7.1	Effects of Other Drugs on
(b) (4)	Combined Oral Contraceptives	
		(b) (4)

<u>Substances diminishing the efficacy of COCs:</u> Drugs or herbal products that induce certain enzymes including cytochrome P450 3A4 (CYP3A4), may decrease the effectiveness of COCs or increase breakthrough bleeding. Some drugs or herbal products that may decrease the effectiveness of hormonal contraceptives include phenytoin, barbiturates, carbamazepine, bosentan, felbamate,

griseofulvin, oxcarbazepine, rifampicin, topiramate and products containing St. John's wort. Interactions between oral contraceptives and other drugs may lead to breakthrough bleeding and/or contraceptive failure. Counsel women to use an alternative method of contraception or a back-up method when enzyme inducers are used with COCs, and to continue back-up contraception for 28 days after discontinuing the enzyme inducer to ensure contraceptive reliability.

<u>Substances increasing the plasma concentrations of COCs</u>: Co-administration of atorvastatin and certain COCs containing EE increase AUC values for EE by approximately 20%. Ascorbic acid and acetaminophen may increase plasma EE concentrations, possibly by inhibition of conjugation. CYP3A4 inhibitors such as itraconazole or ketoconazole may increase plasma hormone concentrations.

Human immunodeficiency virus (HIV)/ Hepatitis C virus (HCV) protease inhibitors and non-nucleoside reverse transcriptase inhibitors: Significant changes (increase or decrease) in the plasma concentrations of estrogen and progestin have been noted in some cases of co-administration with HIV/HCV protease inhibitors or with non-nucleoside reverse transcriptase inhibitors.

Antibiotics: There have been reports of pregnancy while taking hormonal contraceptives and antibiotics, but clinical pharmacokinetic studies have not shown consistent effects of antibiotics on plasma concentrations of synthetic steroids.

(b) (4)

## 7.2 Effects of Combined Oral Contraceptives on Other Drugs

COCs containing EE may inhibit the metabolism of other compounds. COCs have been shown to significantly decrease plasma concentrations of lamotrigine, likely due to induction of lamotrigine glucuronidation. This may reduce seizure control; therefore, dosage adjustments of lamotrigine may be necessary. Consult the labeling of the concurrently-used drug to obtain further information about interactions with COCs or the potential for enzyme alterations.

Women on thyroid hormone replacement therapy may need increased doses of thyroid hormone because serum concentration of thyroid-binding globulin increases with use of COCs.

#### 7.3 Interference with Laboratory Tests

The use of contraceptive steroids may influence the results of certain laboratory tests, such as coagulation factors, lipids, glucose tolerance, and binding proteins.

**Reviewer's Comment**: Edits were made to make this Section consistent with the COC drug class language on the recently approved product label of Beyaz<sup>®</sup> (i.e., NDA 022532; current label approved on April 10, 2012).

# 8 USE IN SPECIFIC POPULATIONS

# 8.7 Hepatic Impairment

(b) (4) <u>The</u>

pharmacokinetics of TRADENAME has not been studied in subjects with hepatic impairment. However, sserior hormones may be poorly metabolized in patients with discontinuation of COC use until markers of liver function return to normal and COC causation has been excluded [see Contraindications (4) and Warnings and Precautions (5.3)].

**Reviewer's Comment**: Edits were made to make this Section consistent with the recently approved product label of Natazia<sup>®</sup> (i.e., NDA 022252; current label approved on March 14, 2012).

# 12 CLINICAL PHARMACOLOGY

## 12.3 Pharmacokinetics

Absorption

In a single-dose, two-way-crossover clinical study conducted in 38 healthy, non-smoking premenopausal women under fasting condition, MINASTRIN 24 Fe was bioequivalent to LOESTRIN 24 Fe based on the exposure (AUC) and peak concentration (Cmax) of norethindrone and ethinyl estradiol.

**Reviewer's Comment**: Description of the BE study was added to the beginning of the Absorption subsection.

# 4 Appendices

# 4.1 Individual Study Reviews

# 4.1.1 BE Study: Study PR-00810

**Title:** A Study to Assess the BE of NE and EE Following Oral Administration of MINASTRIN 24 Fe Capsules Compared to Loestrin<sup>®</sup> 24 Fe Tablets in Healthy Female Volunteers,

**Objectives:** To assess the BE of NE and EE following oral administration of a MINASTRIN 24 Fe capsule (Test) compared to a Loestrin<sup>®</sup> 24 Fe tablet (Reference) in healthy female volunteers.

Clinical Study Center: Algorithme Pharma Inc., Mount-Royal, Quebec, Canada

Clinical Study Period: November 12, 2010-December 19, 2010

Bioanalytical Study Center: (b) (4

Bioanalysis Period: December 6, 2010-January 23, 2011

# Study Design, Treatments, and Drug Administration:

This was a single-center, open-label, randomized, 2-treatment, 2-period, 2-sequence, crossover study conducted in 40 healthy non-smoking females (18-35 years of age) with a BMI within the range of  $19.0-29.9 \text{ kg/m}^2$ .

In each treatment period, subjects checked into the clinic on the evening before the day of dosing and remained in-house until 36 hours after dosing. Outpatient visits were at 48 and 60 hours post-dose in each treatment period. Blood samples were collected pre-dose and through 60 hours post-dose for PK characterization.

All subjects received a single dose of one of the following Test or Reference treatments in each of the 2 treatment periods according to the randomization schedule following an overnight fasting of at least 8 hours:

- Test: One MINASTRIN 24 Fe capsule (1 mg NA / 20 μg EE; Formulation: (b) (4)
- Reference: One Loestrin<sup>®</sup> 24 Fe tablet (1 mg NA / 20 μg EE; Formulation: WC2061)

All capsules/tablets were administered orally with 240 mL ambient-temperature water. Fasting continued for at least 4 hours following drug administration, after which a standardized lunch was served. Water was allowed *ad libitum* until 1 hour pre-dose and beginning 1 hour post-dose. Treatment periods were separated by at least 14 days.

## **Inclusion Criteria:**

- Healthy, non-smoking females of any race between ages of 18-35 years at screening.
- Females with BMI in the range of 19.0-29.9 kg/m<sup>2</sup>.
- Subjects who had history of regular menstrual periods.
- Subjects that were sexually inactive, or sexually active and either surgically sterilized (bilateral tubal ligation; 6 months minimum), practicing a non-heterosexual lifestyle or using one of the following acceptable methods of birth control:
  - o Barrier method (condom, diaphragm) with spermicide for at least 7 days prior to the first dose and throughout the study
  - o Non-hormonal intra-uterine device (IUD) in place for at least 3 months

# **Exclusion Criteria:**

Subjects who had any of the following criteria were excluded from the study:

- Pregnant or lactating females
- Tobacco or nicotine use in any form during the previous 6 months
- History or presence of alcoholism or drug abuse within the past 2 years
- Hypersensitivity or idiosyncratic reaction to estrogens or other hormonal agents
- Use of any substances known to be strong inhibitors of CYP enzymes (such as cimetidine, fluoxetine, quinidine, erythromycin, fluconazole, and ketoconazole) or any substances known to be strong inducers of CYP enzymes (such as barbiturates, carbamazepine, glucocorticoids, phenytoin and rifampin) within 28 days of study start
- Use of any other oral contraceptive containing estrogens or any form of hormone therapy by any route during the 28 days prior to study start or use of medroxyprogesterone acetate contraceptive injection (e.g., Depo-Provera®) during the year prior to study start
- Use of alcohol-, xanthine-, or caffeine-containing foods or beverages within 72 hours prior to dosing or use of grapefruit-containing foods or beverages within 7 days prior to dosing
- Use of any over the counter (OTC) products, non-prescription preparations (including vitamins, minerals, and phytotherapeutic / herbal / plant-derived preparations) within 14 days prior to study start, unless deemed acceptable by the Investigator
- History or presence of significant: cardiovascular, pulmonary, hepatic, renal, hematologic, gastrointestinal, endocrine, gynecological, immunologic, dermatologic, neurologic, psychiatric, neoplastic or other disease which in the opinion of the investigator will interfere with the course of the study or pose a significant safety risk to the subject

# **Demographics of Subjects:**

The mean age of the 40 subjects enrolled in the study was 28 (range: 18-35 years) with a mean BMI of 23.9 kg/m<sup>2</sup> (range: 20.1-29.7 kg/m<sup>2</sup>). There were 36 Caucasians (90%), 3 Black or African Americans (7.5%), and 1 from other race groups (2.5%).

# **Concomitant Medication and Diet Restrictions:**

No medication (including OTC products) was allowed during the 14 days preceding the study or throughout the study. This prohibition included vitamin supplements and herbal remedies.

Subjects were prohibited from smoking for the duration of the study. The consumption of alcohol-, caffeine- or xanthine-containing food or beverages was prohibited for 72 hours before each dose and throughout the blood sampling periods. The consumption of grapefruit-containing food or beverages was prohibited for 7 days before each dose and throughout the blood sampling periods.

Subjects who tested positive for cotinine, alcohol, or drugs in tests performed prior to dosing in either treatment period were withdrawn from the study.

# PK Characterization:

Blood samples for plasma NE and EE concentration measurements were collected at pre-dose and 0.33, 0.67, 1, 1.33, 1.67, 2, 2.5, 3, 4, 6, 8, 10, 12, 16, 24, 30, 36, 48, and 60 hours post-dose in each treatment period.

The following non-compartment PK parameters were calculated for plasma NE and EE:

• C<sub>max</sub>: the maximum serum concentration observed

- AUC<sub>0-tldc</sub>: the area under the serum concentration-time profile; calculated from time 0 to the last determinable concentration by the linear trapezoidal rule
- AUC<sub>inf</sub>: the area under the serum concentration-time profile extrapolated to infinity
- $T_{max}$ : the time of the maximum observed concentration
- k<sub>el</sub>: terminal phase elimination rate constant (the negative slope of the log plasma concentration vs. time)
- $t_{1/2}$ : terminal phase elimination half-life (ln  $2/k_{el}$ )

No value of  $k_{el}$ ,  $AUC_{inf}$ , or  $t_{1/2}$  was reported for cases that did not exhibit a terminal log-linear phase in the concentration versus time profile.

# Sample Size Determination:

No detail information on sample size determination was provided in the application. In the study report, Sponsor states that "forty (40) healthy subjects were enrolled into the study; this number was considered adequate to evaluate the objectives of the study."

**Reviewer's Comment**: The sample size of 40 appears to be adequate for BE assessment.

# **Statistical Analysis for BE Assessment:**

Analysis of variance (ANOVA) was performed on the natural log-transformed PK parameters  $C_{max}$ ,  $AUC_{0-tlde}$ , and  $AUC_{inf}$ . The ANOVA model included sequence, treatment, and period as fixed effects and subject nested within sequence as a random effect. Each ANOVA included calculation of LSM, differences between adjusted treatment means, and the standard error associated with these differences. Statistical analyses were conducted using SAS®. The 90% CIs for the difference between treatments LSM were calculated for the parameters  $C_{max}$ ,  $AUC_{0-tlde}$ , and  $AUC_{inf}$  using natural log-transformed data. The 90% CIs were expressed as a percentage relative to the LSM of the Reference treatment.

## **Safety Assessments**:

- A vital signs assessment, urine drug, cotinine and alcohol screen, and serum pregnancy screen were repeated prior to dosing in each treatment period.
- Physical examination, vital signs assessment, electrocardiograms (ECG), clinical laboratory tests (hematology, serum biochemistry, and urinalysis), and serum pregnancy test were conducted at the final visit, 60 hours post-dose.
- Concomitant medication use was recorded at all visits; all adverse events (AE) were recorded.

# **Bioanalytical Method:**

Bioanalysis was conducted at (b) (4) Human plasma samples were analyzed using a GC-MS method for the determination of NE and EE concentrations. Plasma samples were stored in the freezer at -20°C until sample analysis. The analytes were extracted from plasma into toluene. Extraction was followed by several clean-up steps, resulting in a final dichloromethane extract. After a two-step derivatization, 1-2 μL of the derivatized samples were injected for analysis. The GC-MS analysis was performed in the chemical ionization mode (negative ions) using ammonia as reagent gas. The GC-MS method was developed and validated with the dynamic range of 25-25000 pg/mL for NE and 2.5-250 pg/mL for EE.

The stability of NE and EE in human plasma samples was demonstrated during method validation; NE was stable in human plasma at room temperature for 144 hours and stable for

approximately 3 years at  $-20^{\circ}\text{C} \pm 5^{\circ}\text{C}$ . EE was stable in human plasma at room temperature for 94 hours and stable for at least 97 days at  $-20^{\circ}\text{C} \pm 5^{\circ}\text{C}$ . The established long term stability for both NE and EE was sufficient to cover the period of 73 days from the beginning of the BE study towards the end of bioanalysis. NE and EE were shown to be stable during 3 freeze-thaw cycles. Sample extracts were stable at room temperature for more than 6 days and sample derivatives were shown to be stable in the auto-sampler more than 10 days.

All calibration standards were prepared freshly each day by spiking 25  $\mu$ L of corresponding NE or EE working solution into 1000  $\mu$ L plasma. The quality control (QC) samples were prepared from the NE or EE stock solutions at the beginning of the study by spiking 25  $\mu$ L of corresponding NE or EE working solution into 1000  $\mu$ L plasma. The nominal QC sample concentrations for NE and EE were 75, 2500, and 20000 pg/mL and 7.5, 30, and 200 pg/mL, respectively. After preparation of the QC samples, they were stored at the same conditions as the study samples in the freezer at -20°C  $\pm$  5°C.

Accuracy during sample analysis was expressed as percent difference from theoretical concentration (i.e., %RE). For plasma NE the %RE ranged from -2.9% to 3.3% for calibration standards and -3.7% to 0.5% for QCs. For plasma EE the %RE ranged from -4.0% to 2.9% for calibration standards and -2.9% to 2.9% for QCs.

Precision of the calibration standards and QC samples during sample analysis was expressed as the percent coefficient of variation (%CV). For plasma NE the %CV ranged from 3.5% to 7.9% for calibration standards and 7.4% to 9.5% for QCs. For plasma EE the %CV ranged from 3.2% to 7.1% for calibration standards and 6.5% to 11.3% for QCs.

Linearity during sample analysis was described as the mean  $r^2$  of the standard curves. The mean  $r^2$  value was 0.995 for plasma NE and 0.996 for plasma EE.

ISR was conducted on 80 out of 1516 study samples (approximately 5.3%). The incurred samples were selected as follows: one sample in the range of  $C_{max}$  and one sample from the elimination phase. Out of the 80 samples, plasma NE concentration and plasma EE concentration values of 72 (90%) and 67 (83.6%) samples, respectively, were within  $\pm 20\%$  of the original result and confirmed the reproducibility of the bioanalytical method.

An OSI consult requesting inspections of the clinical and bioanalytical sites of this pivotal BE study was made on August 17, 2012. There were no significant objectionable issues identified and the Form FDA 483 was not issued. Details of the OSI inspection findings can be found in Dr. Michael Skelly's OSI consult review dated December 11, 2012 in DARRTS. See Appendix Section 4.2 of this review.

**Reviewer's Comment**: Acceptance criteria and assay performance for NE and EE bioanalysis are in compliance with the Agency's Bioanalytical Method Validation Guidance and the bioanalytical method are acceptable.

# **Disposition of Subjects:**

Forty (40) healthy, non-smoking, premenopausal females were enrolled into the study. Thirty-eight (38) subjects completed both treatment periods having received a single oral dose of the Test and Reference treatments. The following 2 subjects did not complete the study and were excluded from the BE analysis:

• Subject 505022: withdrew consent before dosing in Period 2 and only received one MINASTRIN 24 Fe capsule.

• Subject 505036: withdrew consent before dosing in Period 2 and only received one Loestrin® 24 Fe (WC2061) tablet

# **Protocol Deviations:**

All enrolled subjects satisfied the entry criteria and received the correct treatment and dose. No use of concomitant medications was reported. There were no deviations that affected subject safety or any of the outcomes of the study. The following 4 subjects had a blood sample that was not collected due to the reasons listed below:

- Subject 505013: Difficulty with vein/catheter at 8 hour post-dose (Period 1)
- Subject 505011: Difficulty with vein/catheter at 40 min post-dose (Period 2)
- Subject 505030: Subject did not show up for the blood sample return visit at 48 hours post-dose (Period 2)
- Subject 505040: Subject did not show up for the blood sample return visit at 48 hours post-dose (Period 2)

None of these were considered to be significant enough to be excluded from the study enrollment or data analysis by the Investigator.

**Reviewer's Comment**: The  $T_{max}$  of Period 2 for Subject 505011 was 2.5 hours post-dose and the missing sample was not the  $C_{max}$  sample. The 48 hour post-dose samples in Period 2 were missing from both Subjects 505030 and 505040 but their 60 hour post-dose samples in Period 2 were obtained adequately. This reviewer agrees that none of these were significant enough to excluded these subjects from the BE analysis as only one non- $C_{max}$  sample from each individual was missing.

# PK and BE Assessment Results:

Following administration of a MINASTRIN 24 Fe capsule (Test) or WC2061 tablet (Reference), plasma NE and EE concentrations increased until  $T_{max}$  were reached at 0.7-4 hours and decreased over the remainder of the sampling period. Mean (SD) PK parameters of NE and EE are summarized in Tables A-1-1 and A-1-2.

**Table A-1-1**: Mean (SD) Plasma PK Parameters of NE Following a Single Dose of a MINASTRIN 24 Fe Capsule (Test) or WC2061 Tablet (Reference) (N=38)

Parameter	Test	Reference
AUC <sub>0-tldc</sub> (pg·hr/mL)	42474.0 (19476.2)	46141.2 (20102.6)
AUC <sub>inf</sub> (pg·hr/mL)	43175.2 (19729.4)	46823.0 (20604.4)
C <sub>max</sub> (pg/mL)	9255.0 (3339.6)	8485.8 (2720.4)
$T_{max} (hr)^a$	1.1 (0.7-4.0)	1.7 (0.7-6.0)
t <sub>1/2</sub> (hr)	9.2 (2.6)	8.7 (2.4)

Test: One MINASTRIN 24 Fe capsule (1 mg NA / 20 μg EE; Formulation: (b)

Reference: One Loestrin® 24 Fe tablet (1 mg NA / 20 µg EE; Formulation: WC2061)

<sup>a</sup> Median (minimum-maximum)

**Table A-1-2**: Mean (SD) Plasma PK Parameters of EE Following a Single Dose of a MINASTRIN 24 Fe Capsule (Test) or WC2061 Tablet (Reference) (N=38)

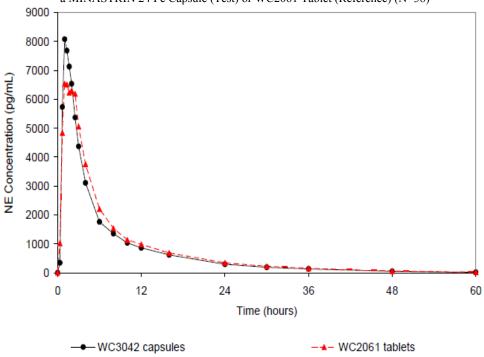
Parameter	Test	Reference
AUC <sub>0-tldc</sub> (pg·hr/mL)	523.6 (146.0)	539.2 (145.9)
AUC <sub>inf</sub> (pg·hr/mL)	597.0 (171.7) <sup>b</sup>	609.3 (154.7) <sup>c</sup>
C <sub>max</sub> (pg/mL)	61.9 (20.2)	65.9 (14.6)
$T_{max} (hr)^a$	2.0 (1.0-4.0)	1.7 (0.7-4.0)
$t_{\frac{1}{2}}(hr)$	13.5 (7.5) <sup>b</sup>	12.8 (6.1) <sup>c</sup>

Test: One MINASTRIN 24 Fe capsule (1 mg NA / 20 µg EE; Formulation: (b) (4)

Reference: One Loestrin® 24 Fe tablet (1 mg NA / 20 µg EE; Formulation: WC2061)

The obtained mean concentration-time profiles for NE and EE are presented in Figures A-1-1 and A-1-2, respectively.

**Figure A-1-1**: Mean NE Plasma Concentration-Time Profiles Following a Single Dose of a MINASTRIN 24 Fe Capsule (Test) or WC2061 Tablet (Reference) (N=38)



<sup>&</sup>lt;sup>a</sup> Median (minimum-maximum)

b N=34 as a terminal phase rate constant could not be determined for 4 subjects who received the Test treatment; Excluded subjects: 505011, 505016, 505019, and 505039.

<sup>&</sup>lt;sup>c</sup> N=36 as a terminal phase rate constant could not be determined for 2 subjects who received the Reference treatment; Excluded subjects: 505005 and 505020.

70 60 EE Concentration (pg/mL) 50 40 30 20 10 0 0 12 24 36 48 60 Time (hours)

**Figure A-1-2**: Mean EE Plasma Concentration-Time Profiles Following a Single Dose of a MINASTRIN 24 Fe Capsule (Test) or WC2061 Tablet (Reference) (N=38)

The 90% CIs for the difference between the Test (MINASTRIN 24 Fe capsule) and Reference (WC2061 tablet) LSM with respect to both NE and EE for the parameters  $C_{max}$ ,  $AUC_{0-tldc}$ , and  $AUC_{inf}$  using natural log transformed data were within the BE limits of 80.00-125.00%.

WC2061 tablets

**Reviewer's Comment**: While details of power calculation were not provided, Sponsor states the following in their study report: "The study had greater than 90% power to conclude BE between the 2 formulations."

**Table A-1-3**: Summary of BE Analysis Results of NE PK Parameters Following a Single dose of a MINASTRIN 24 Fe Capsule (Test) or a WC2061 Tablet (Reference) (N=38)

Parameter	Geometric Mean		LSM Ratio x 100	90% CI
	Test	Reference	(Test/Reference)	
AUC <sub>0-tldc</sub> (pg·hr/mL)	38711	42500	91.1	87.4-94.9
AUC <sub>inf</sub> (pg·hr/mL)	39399	43128	91.4	87.6-95.3
C <sub>max</sub> (pg/mL)	8588	8014	107.2	100.0-114.9

Test: One MINASTRIN 24 Fe capsule (1 mg NA / 20 μg EE; Formulation: (b) (4) Reference: One Loestrin<sup>®</sup> 24 Fe tablet (1 mg NA / 20 μg EE; Formulation: WC2061)

WC3042 capsules

**Table A-1-4**: Summary of BE Analysis Results of EE PK Parameters Following a Single dose of a MINASTRIN 24 Fe Capsule (Test) or a WC2061 Tablet (Reference) (N=38)

Parameter	Geometric Mean		LSM Ratio x 100	90% CI
	Test	Reference	(Test/Reference)	
AUC <sub>0-tldc</sub> (pg·hr/mL)	503.2	520.5	96.7	92.1-101.6
AUC <sub>inf</sub> (pg·hr/mL) <sup>a</sup>	576.7	580.4	99.4	94.2-104.8
C <sub>max</sub> (pg/mL)	59.1	64.5	91.7	86.8-97.0

Test: One MINASTRIN 24 Fe capsule (1 mg NA / 20 μg EE; Formulation: (b) (4) Reference: One Loestrin® 24 Fe tablet (1 mg NA / 20 μg EE; Formulation: WC2061)

**Reviewer's Comment**: The Sponsor's BE analysis results appear to be adequate. It should be noted that the analysis for EE  $AUC_{inf}$  was performed using N=32 subjects as a terminal phase rate constant could not be determined for 4 subjects who received the Test treatment and 2

<sup>&</sup>lt;sup>a</sup> N=32 as a terminal phase rate constant could not be determined for 4 subjects who received the Test treatment and 2 subjects who received the Reference treatment

subject who received the Reference treatment. These 6 subjects were excluded from the BE analysis based on AUC<sub>inf</sub>. Excluded subjects were Subjects 505011, 505016, 505019, and 505039 from the Test treatment and Subjects 505005 and 505020 from the Reference treatment.

This reviewer concludes that BE between MINASTRIN 24 Fe capsules and Loestrin<sup>®</sup> 24 Fe (WC2061) tablets regarding both NE and EE has been established following a single dose administration under fasting condition.

# **Safety Results:**

Per Sponsor, 14 (36%) of the 39 subjects who received MINASTRIN 24 Fe capsules reported 20 mostly mild treatment emergent adverse events (TEAE), the most common of which were nausea (3 events in 3 subjects) and acne (3 events in 3 subjects).

Fourteen (36%) of the 39 subjects who received WC2061 tablets reported 20 mostly mild TEAEs, the most common of which were nausea (2 events in 2 subjects), vessel puncture site reaction (2 events in 2 subjects), and paraesthesia (2 events in 2 subjects).

No serious AEs (SAE) were reported. Changes noted in laboratory test values were small and were not thought to be drug related. No significant changes in vital signs, physical examinations, or ECGs were observed during the study. Single oral doses of MINASTRIN 24 Fe capsules and WC2061 tablets were well tolerated.

**Reviewer's Comment:** It appears that the Test (MINASTRIN 24 Fe capsules) and Reference (Loestrin® 24 Fe [WC2061] tablets) treatments had similar safety profiles.

## **Conclusion:**

BE between MINASTRIN 24 Fe capsules and Loestrin® 24 Fe tablets regarding both NE and EE has been established following a single dose administration under fasting condition.

# 4.1.2 Food Effect Study: Study PR-06011

**Title:** A Study to Assess the Effect of Food on the PK of EE and NE Following Oral Administration of MINASTRIN 24 Fe Capsules in Healthy Female Volunteers.

**Objectives:** To assess the PK of EE and NE following oral administration of a MINASTRIN 24 Fe capsule under fasting condition (Reference) as compared to a MINASTRIN 24 Fe capsule under fed condition (Test) in healthy female volunteers.

Clinical Study Center: Algorithme Pharma Inc., Mount-Royal, Quebec, Canada

Clinical Study Period: October 30, 2011-November 15, 2011

Bioanalytical Study Center: (b) (4)

Bioanalysis Period: November 29, 2011-January 27, 2012

# Study Design, Treatments, and Drug Administration:

This single-center, open-label, randomized, balanced, 2-treatment, 2-period, 2-sequence crossover food-effect study was conducted under medical supervision in 26 healthy, non-smoking, premenopausal females (age: 18-45 years; BMI: 19.0-29.9 kg/m²). All subjects received the following Test and Reference treatments orally with 240 mL ambient-temperature water following an overnight fasting of at least 10 hours:

- Test: One MINASTRIN 24 Fe capsule (1 mg NA/20 μg EE) under fed condition
- $\bullet$  Reference: One MINASTRIN 24 Fe capsule (1 mg NA/20  $\mu g$  EE) under fasting condition

The formulation number of the capsules is capsules were manufactured by (b)(4) batch number is 1122973, and the

Subjects reported to the clinic at least 10 hours prior to study drug administration and remained in house until 36 hours post-dose. Outpatient visits were at 48 and 60 hours post-dose in each treatment period.

Subjects assigned to the Test treatment received a standardized high-fat (approximately 50% of total caloric content of the meal), high-calorie (800-1000 calories) breakfast, and it was consumed over a 25-30 minute period. Within 5 minutes of having completed the breakfast, a single MINASTRIN 24 Fe capsule was orally administered with 240 mL of ambient-temperature water. No additional food was permitted until 4 hours post-dose. A single MINASTRIN 24 Fe capsule was given orally to subjects assigned to the Reference treatment with 240 mL of ambient-temperature water under fasting condition. No food was permitted until 4 hours post-dose. Treatment periods were separated by at least 7 days. Blood samples were collected pre-dose and through 60 hours post-dose for PK characterization.

## Inclusion Criteria:

- Healthy, non-smoking females of any race between ages of 18-45 years at screening.
- Females with BMI in the range of 19.0-29.9 kg/m<sup>2</sup>.
- Subjects who had history of regular menstrual periods.
- Subjects that were sexually inactive, or sexually active and either surgically sterilized (bilateral tubal ligation; 6 months minimum), practicing a non-heterosexual lifestyle or using one of the following acceptable methods of birth control:
  - o Barrier method (condom, diaphragm) with spermicide for at least 7 days prior to the first dose and throughout the study

o Non-hormonal IUD in place for at least 3 months

# **Exclusion Criteria:**

Subjects who had any of the following criteria were excluded from the study:

- Pregnant or lactating females
- Tobacco or nicotine use in any form during the previous 6 months
- History or presence of alcoholism or drug abuse within the past 2 years
- Hypersensitivity or idiosyncratic reaction to estrogens or other hormonal agents
- Use of any prescription medications / products within the 14 days prior to Day -1, Period 1 unless deemed acceptable by the Investigator in consultation with the Sponsor
- Use of any substances known to be strong inhibitors of CYP enzymes (such as cimetidine, fluoxetine, quinidine, erythromycin, fluconazole, and ketoconazole) or any substances known to be strong inducers of CYP enzymes (such as barbiturates, carbamazepine, glucocorticoids, phenytoin and rifampin) within 28 days of study start
- Use of any other oral contraceptive containing estrogens or any form of hormone therapy by any route during the 28 days prior to study start or use of medroxyprogesterone acetate contraceptive injection (e.g., Depo-Provera®) during the year prior to study start
- Use of any OTC products, non-prescription preparations (including vitamins, minerals, and phytotherapeutic / herbal / plant-derived preparations) within 14 days prior to study start, unless deemed acceptable by the Investigator
- History or presence of significant: cardiovascular, pulmonary, hepatic, renal, hematologic, gastrointestinal, endocrine, gynecological, immunologic, dermatologic, neurologic, psychiatric, neoplastic or other disease which in the opinion of the investigator will interfere with the course of the study or pose a significant safety risk to the subject

# **Demographics of Subjects:**

The mean age of the 26 subjects enrolled in the study was 36 (range: 24-45 years) with a mean BMI of 24.4 kg/m<sup>2</sup> (range: 19.9-29.7 kg/m<sup>2</sup>). There were 23 Caucasians (88.5%), 3 Black or African Americans (11.5%).

# **Concomitant Medication and Diet Restrictions:**

No medication (including OTC products) was allowed during the 14 days preceding the study and throughout the entire study. This prohibition included vitamin supplements and herbal remedies.

The consumption of alcohol-, caffeine- or xanthine-containing food or beverages was prohibited for 24 hours before each dose and throughout the blood sampling periods. The consumption of grapefruit-containing foods or beverages was prohibited for 7 days before each dose and throughout the blood sampling periods.

Subjects who tested positive for cotinine, alcohol, or drugs in tests performed prior to dosing in either treatment period were withdrawn from the study.

# PK Characterization:

Blood samples for PK characterization were collected at pre-dose (within 2 hours prior to study drug administration) and 0.33, 0.67, 1, 1.33, 1.67, 2, 2.5, 3, 4, 6, 8, 10, 12, 16, 24, 30, 36, 48, and 60 hours post-dose.

The following non-compartment PK parameters were calculated for plasma NE and EE:

• C<sub>max</sub>: the maximum serum concentration observed

- AUC<sub>0-tldc</sub>: the area under the serum concentration-time profile; calculated from time 0 to the last determinable concentration by the linear trapezoidal rule
- AUC<sub>inf</sub>: the area under the serum concentration-time profile extrapolated to infinity
- $T_{max}$ : the time of the maximum observed concentration
- k<sub>el</sub>: terminal phase elimination rate constant (the negative slope of the log plasma concentration vs. time)
- $t_{1/2}$ : terminal phase elimination half-life (ln  $2/k_{el}$ )

No value of  $k_{el}$ ,  $AUC_{inf}$ , or  $t_{1/2}$  was reported for cases that did not exhibit a terminal log-linear phase in the concentration versus time profile.

# **Sample Size Determination:**

No detail information on sample size determination was provided in the application.

**Reviewer's Comment**: The sample size of 24 appears to be adequate for food effect assessment.

# Statistical Analysis for Food Effect Assessment:

ANOVA were performed on the natural log-transformed PK parameters  $C_{max}$ ,  $AUC_{0-tldc}$ , and  $AUC_{inf}$ . The ANOVA model included sequence, treatment, and period as fixed effects and subject nested within sequence as a random effect. Each ANOVA included calculation of LSM, differences between adjusted treatment means and the standard error associated with these differences. Statistical analyses were conducted using  $SAS^{@}$ . The 90% CIs for the difference between treatments LSM were calculated for the parameters  $C_{max}$ ,  $AUC_{0-tldc}$ , and  $AUC_{inf}$  using natural log-transformed data. The 90% CIs were expressed as a percentage relative to the LSM of the Reference treatment.

# **Safety Assessments**:

- A vital signs assessment, urine drug, cotinine and alcohol screen, and serum pregnancy screen were repeated prior to dosing in each treatment period.
- Physical examination, vital signs assessment, ECGs, clinical laboratory tests (hematology, serum biochemistry, and urinalysis), and serum pregnancy test were conducted at the final visit, 60 hours post dose.
- Concomitant medication use was recorded at all visits; all adverse events were recorded.

# **Bioanalytical Method:**

Bioanalysis was conducted at were analyzed using a GC-MS method for the simultaneous determination of NE and EE concentrations. Plasma samples were stored in the freezer at -20°C until sample analysis. The analytes were extracted from plasma into toluene. Extraction was followed by several clean-up steps, resulting in a final dichloromethane extract. After a two-step derivatization, 1-2 μL of the derivatized samples were injected for analysis. The GC-MS analysis was performed in the chemical ionization mode (negative ions) using ammonia as reagent gas. The GC-MS method was developed and validated with the dynamic range of 25-25000 pg/mL for NE and 2.5-250 pg/mL for EE.

The stability of NE and EE in human plasma samples was demonstrated during method validation; NE was stable in human plasma at room temperature for 144 hours and stable for approximately 3 years at  $-20^{\circ}\text{C} \pm 5^{\circ}\text{C}$ . EE was stable in human plasma at room temperature for 94 hours and stable for at least 97 days at  $-20^{\circ}\text{C} \pm 5^{\circ}\text{C}$ . The established long term stability for both NE and EE was sufficient to cover the period of 89 days from the beginning of the food

effect study towards the end of bioanalysis. NE and EE were shown to be stable during 3 freeze-thaw cycles. Sample extracts were stable at room temperature for more than 6 days and sample derivatives were shown to be stable in the auto-sampler for more than 10 days.

All calibration standards were prepared freshly each day by spiking 25  $\mu$ L of corresponding NE or EE working solution into 1000  $\mu$ L plasma. The QC samples were prepared from the NE or EE stock solutions at the beginning of the study by spiking 25  $\mu$ L of corresponding NE or EE working solution into 1000  $\mu$ L plasma. The nominal QC sample concentrations for NE and EE were 75, 2500, and 20000 pg/mL and 7.5, 30, and 200 pg/mL, respectively. After preparation of the QC samples, they were stored at the same conditions as the study samples in the freezer at -20°C  $\pm$  5°C.

Accuracy during sample analysis was expressed as %RE. For plasma NE the %RE ranged from -6.5% to 5.6% for calibration standards and -5.2% to 4.2% for QCs. For plasma EE the %RE ranged from -2.8% to 5.1% for calibration standards and -4.9% to -0.9% for QCs.

Precision of the calibration standards and QC samples during sample analysis was expressed as %CV. For plasma NE the %CV ranged from 2.4% to 6.9% for calibration standards and 6.3% to 12.5% for QCs. For plasma EE the %CV ranged from 2.6% to 7.4% for calibration standards and 4.4% to 11.7% for QCs.

Linearity during sample analysis was described as the mean  $r^2$  of the standard curves. The mean  $r^2$  value was 0.994 for plasma NE and 0.996 for plasma EE.

ISR was conducted on 50 out of 999 study samples (approximately 5.0%). The incurred samples were selected as follows: one sample in the range of  $C_{max}$  and one sample from the elimination phase. Out of the 50 samples, plasma NE concentration and plasma EE concentration values of 40 (80%) and 47 (84%) samples, respectively, were within  $\pm 20\%$  of the original result and confirmed the reproducibility of the bioanalytical method.

**Reviewer's Comment**: Acceptance criteria and assay performance for NE and EE bioanalysis are in compliance with the Agency's Bioanalytical Method Validation Guidance and the bioanalytical method is acceptable.

# **Disposition of Subjects:**

Twenty six (26) healthy, non-smoking premenopausal females were enrolled into the study. Twenty five (25) subjects completed both treatment periods. The following subject did not complete the study and was excluded from the food effect analysis:

• Subject 505209: withdrew consent after completing Period 1

In addition, Subject 505207 was excluded from the food effect analysis per protocol due to the presence of a measurable concentration of EE in a pre-dose sample. As a result, 24 subjects were included in the food effect analysis.

# **Protocol Deviations:**

All enrolled subjects satisfied the entry criteria and received the correct treatment and dose. No use of concomitant medications was reported. There were no deviations that affected subject safety or any of the outcomes of the study. The following subject had a blood sample that was not collected due to the reasons listed below:

• Subject 505224: Subject did not show up for the blood sample return visit (60 hour post-dose of Period 1)

This was not considered to be significant enough to be excluded from the study enrollment or data analysis by the Investigator.

**Reviewer's Comment**: This reviewer agrees that this was not significant enough to be excluded from the data analysis.

# **PK and Food Effect Assessment Results:**

Following administration of a MINASTRIN 24 Fe capsule with food (Test) or without food (Reference), plasma NE and EE concentrations increased until  $T_{max}$  were reached at 0.7-12 hours and decreased over the remainder of the sampling period. Mean (SD) PK parameters of NE and EE are summarized in Tables A-2-1 and A-2-2.

Table A-2-1: Mean (SD) Plasma PK Parameters of NE

Following a Single Dose of a MINASTRIN 24 Fe Capsule with Food (Test) or without Food (Reference) (N=24)

Parameter	Test	Reference
AUC <sub>0-tldc</sub> (pg·hr/mL)	52550.8 (19569.4)	46578.8 (18139.4)
AUC <sub>inf</sub> (pg·hr/mL)	53830.4 (19837.6)	47444.8 (18197.0)
C <sub>max</sub> (pg/mL)	6592.1 (3804.2)	9007.1 (3095.1)
$T_{\text{max}} (hr)^a$	3.3 (0.7-10.0)	1.3 (1.0-3.0)
$t_{1/2}$ (hr)	11.0 (2.8)	11.0 (3.2)

<sup>&</sup>lt;sup>a</sup> Median (minimum-maximum)

Table A-2-2: Mean (SD) Plasma PK Parameters of EE

Following a Single Dose of a MINASTRIN 24 Fe Capsule with Food (Test) or without Food (Reference) (N=24)

Parameter	Test	Reference
AUC <sub>0-tldc</sub> (pg·hr/mL)	614.6 (261.7)	652.7 (287.9)
AUC <sub>inf</sub> (pg·hr/mL)	781.3 (370.3) <sup>b</sup>	763.5 (366.7) <sup>c</sup>
C <sub>max</sub> (pg/mL)	42.3 (19.3)	59.3 (15.4)
$T_{max} (hr)^a$	3.5 (1.0-12.0) <sup>b</sup>	$2.0 (1.3-4.0)^{c}$
$t_{1/2}$ (hr)	19.1 (11.2)	16.9 (8.2)

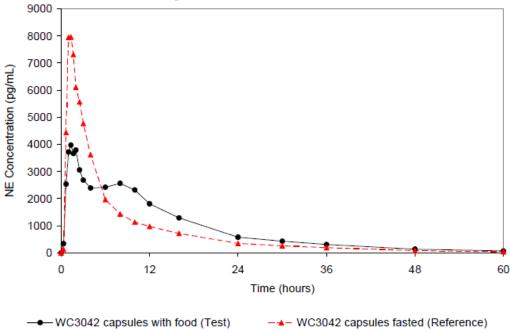
<sup>&</sup>lt;sup>a</sup> Median (minimum-maximum)

The obtained mean concentration-time profiles for NE and EE are presented in Figures A-2-1 and A-2-2, respectively.

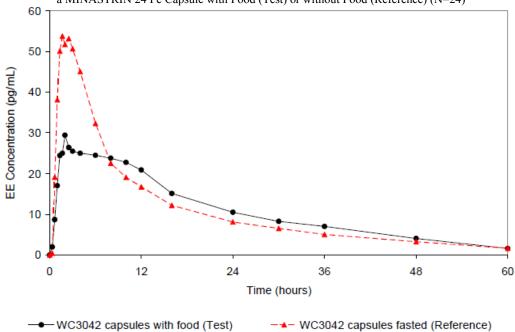
<sup>&</sup>lt;sup>b</sup> N=23 as a terminal phase rate constant could not be determined for 1 subject who received the Test treatment; Excluded subject: 505201.

<sup>&</sup>lt;sup>c</sup> N=21 as a terminal phase rate constant could not be determined for 3 subjects who received the Reference treatment; Excluded subjects: 505203, 505215, and 505223.

Figure A-2-1: Mean NE Plasma Concentration-Time Profiles Following a Single Dose of a MINASTRIN 24 Fe Capsule with Food (Test) or without Food (Reference) (N=24)



**Figure A-2-2**: Mean EE Plasma Concentration-Time Profiles Following a Single Dose of a MINASTRIN 24 Fe Capsule with Food (Test) or without Food (Reference) (N=24)



 $C_{max}$  values were decreased by 35% and 34% for NE and EE, respectively, and median  $T_{max}$  values were delayed by 2 hours and 1.5 hours for NE and EE, respectively, when MINASTRIN 24 Fe capsules were administered with a high fat and high calorie meal. However, the 90% CIs for the difference between the Test (MINASTRIN 24 Fe capsule with food) and Reference (MINASTRIN 24 Fe capsule without food) LSM with respect to both NE and EE for the parameters  $AUC_{0-tldc}$ , and  $AUC_{inf}$  using natural log transformed data were within the BE limits of 80.00-125.00%.

**Reviewer's Comment**: While details of power calculation were not provided, Sponsor states the following in their study report: "The study had greater than 90% power to conclude BE (i.e., no effect) between the 2 treatments."

**Table A-2-3**: Summary of NE PK Parameters following a Single dose of a MINASTRIN 24 Fe Capsule with Food (Test) or without Food (Reference) (N=24)

with the film (2) for suppose with food (1000) of without food (1000000) (1/2)						
Parameter	Geometric Mean		LSM Ratio x 100	90% CI		
	Test	Reference	(Test/Reference)			
AUC <sub>0-tldc</sub> (pg·hr/mL)	49242	42961	114.6	108.8-120.8		
AUC <sub>inf</sub> (pg·hr/mL)	50488	43886	115.0	109.3-121.11		
$C_{max}$ (pg/mL)	5548	8491	65.3	53.9-79.3		

**Table A-2-4**: Summary of EE PK Parameters following a Single dose of a MINASTRIN 24 Fe Capsule with Food (Test) or without Food (Reference) (N=24)

Parameter	Geometric Mean		LSM Ratio x 100	90% CI
	Test	Reference	(Test/Reference)	
AUC <sub>0-tldc</sub> (pg·hr/mL)	568.4	600.1	94.7	89.1-100.8
AUC <sub>inf</sub> (pg·hr/mL) <sup>a</sup>	703.5	705.7	99.7	91.7-108.3
C <sub>max</sub> (pg/mL)	38.3	57.6	66.5	57.5-76.8

<sup>&</sup>lt;sup>a</sup> N=20 as a terminal phase rate constant could not be determined for 1 subject who received the Test treatment and 3 subjects who received the Reference treatment

**Reviewer's Comment**: The Sponsor's results of BE analysis for the assessment of food effect on NE and EE PK appear to be adequate. It should be noted that the analysis for EE AUC<sub>inf</sub> was performed using N=20 subjects as a terminal phase rate constant could not be determined for 1 subject who received the Test treatment and 3 subjects who received the Reference treatment. These 4 subjects were excluded from the BE analysis based on AUC<sub>inf</sub>. Excluded subjects were Subjects 505201 from the Test treatment and Subjects 505203, 505215, and 505223 from the Reference treatment.

For NE, median  $T_{max}$  was delayed from 1.3 to 3.3 hours and  $C_{max}$  decreased 35% when MINASTRIN 24 Fe capsules were administered with food. However, the 90% CI for NE AUC was within the BE limits of 80.00-125.00% indicating that the extent of NE absorption was not affected by administration with food.

For EE, median  $T_{max}$  was delayed from 2.0 to 3.5 hours and  $C_{max}$  decreased 34% when MINASTRIN 24 Fe capsules were administered with food. However, the 90% CI for EE AUC was within the BE limits of 80.00-125.00% indicating that the extent of EE absorption was not affected by administration with food.

It should be noted that a single dose administration of Loestrin<sup>®</sup> 24 Fe tablet with food decreased the  $C_{max}$  of NE by 11% and increased the NE AUC by 27%. For EE, food decreased the  $C_{max}$  by 30% but did not affect the AUC (i.e., the 90% CI for EE AUC was within the BE limits of 80.00-125.00%). Reference is made to Dr. Myong-Jin Kim's Clinical Pharmacology review under NDA 021871 dated February 17, 2006 in DARRTS.

In addition, the Phase 3 safety and efficacy Study PR-03903 submitted to the original NDA 021871 for Loestrin® 24 Fe was conducted without regard to food intake and it is stated that "Loestrin 24 Fe tablets may be administered without regard to meals" under the Dosage and Administration section of the current Loestrin® 24 Fe product label. Reference is made to Dr. Daniel Davis' Clinical review under NDA 021871 dated February 17, 2006 in DARRTS.

This reviewer concludes that administration of MINASTRIN 24 Fe capsules with food decreased the rate but not the extent of NE and EE absorption and MINASTRIN 24 Fe capsules may be administered without regard to meals.

# **Safety Results:**

Per Sponsor, 13 (52%) of the 25 subjects who received the MINASTRIN 24 Fe capsule with food reported 27 mostly mild TEAEs, the most common of which were headache (5 events in 5 subjects) and diarrhea (2 events in 2 subjects). Eleven (42%) of the 26 subjects who received the MINASTRIN 24 Fe capsule fasted reported 32 mostly mild TEAEs, the most common of which were headache (6 events in 5 subjects), abdominal pain (4 events in 3 subjects) and diarrhea (2 events in 2 subjects).

No significant changes in vital signs or physical examination results were observed during the study. No SAEs were reported. The overall nature and frequency of AEs seen in this study were consistent with what would be expected in subjects receiving single doses of orally administered NE and EE.

**Reviewer's Comment:** *It appears that both treatments had similar safety profiles.* 

## **Conclusion:**

When MINASTRIN 24 Fe capsules were administered with food the median  $T_{max}$  values were delayed by 2 hours and 1.5 hours for NE and EE, respectively, and  $C_{max}$  values decreased 35% and 34% for NE and EE, respectively. However, the 90% CIs for NE and EE exposure (i.e., AUC) were within the BE limits of 80.00-125.00% indicating that the extent of NE and EE absorption was not affected by administration with food. This supports the proposed dosage and administration instruction of MINASTRIN 24 Fe capsules being administered without regard to meals.

#### 4.2 Office of Scientific Investigations Consult Report

MEMORANDUM DEPARTMENT OF HEALTH AND HUMAN SERVICES

PUBLIC HEALTH SERVICE FOOD AND DRUG ADMINISTRATION CENTER FOR DRUG EVALUATION AND RESEARCH

DATE: December 7, 2012

Hylton V. Joffe, M.D., M.M.Sc. TO:

Director, Division of Reproductive and Urologic

Products

Office of New Drugs

FROM: Michael F. Skelly, Ph.D.

Pharmacologist, Bioequivalence Branch

Division of Bioequivalence and GLP Compliance

Office of Scientific Investigations

THROUGH: Sam H. Haidar, R.Ph., Ph.D.

Chief, Bioequivalence Branch

Division of Bioequivalence and GLP Compliance

Office of Scientific Investigations

and

William H. Taylor, Ph.D.

Director,

Division of Bioequivalence and GLP Compliance

Office of Scientific Investigations

SUBJECT: Review of EIR Covering NDA 204-426, Norethindrone

Acetate and Ethinyl Estradiol, Sponsored by Warnert

Chilcott (U.S.), LLC

At the request of DRUP, the Division of Bioequivalence and GLP Compliance (DBGC) conducted inspections for the following bioequivalence study:

Study Number: PR-00810

Study Title: "A Study to Assess the Bioavailability of

Ethinyl Estradiol and Norethindrone

Following Oral Administration of Capsules Compared to Loestrin Tablets in

Healthy Human Volunteers"

The audits included thorough examination of study records, facilities, and equipment, and interviews and discussions with the firms' management and staff.

Page 2 - NDA 204-426, Norethindrone Acetate and Ethinyl Estradiol, sponsored by Warner Chilcott (U.S.) LLC

Clinical Site: Algorithme Pharma, Inc.
Mount-Royal, Canada

Clinical portions of the study were audited at Algorithme by ORA Investigator Hugh McClure, November 5 to November 9, 2012. Form FDA 483 was not issued.

Analytical Site:

Analytical portions of the study were audited at Investigator Terrance Thomas and OSI/DBGLPC Scientist Michael F. Skelly, Form FDA 483 was not issued for this study.

# Conclusions:

Following the above inspections, the DBGLPC reviewer recommends the following:

 Pharmacokinetic data from study PR-00810, Project UA253 are acceptable for review.

# Final Classifications:

NAI: Algorithme

Mount Royal, Canada FEI 3006174665

NAI: (b) (4)

CC:

CDER OSI PM TRACK

OSI/DBGLPC/Taylor/Haidar/Dejernett/Skelly/CF

OND/DRUP/Joffe/Lucarelli

OCP/DCPIII/Bashaw/Lee/Kim/Yu

OCP/DCPIII/Li (re: NDA 204-654)

CIN-DO/HFR-CE4530/McClure DAL-DO/HFR-SW1515/Thomas

Draft: MFS 12/6/12

Edits: SHH 12/7/2012

DSI: 6369; O:\BE\EIRCOVER\204426.war.noreth.doc

FACTS: 1435606

.....

This is a representation of an electronic record that was signed electronically and this page is the manifestation of the electronic signature.

\_\_\_\_\_

/s/

MICHAEL F SKELLY

12/07/2012

SAM H HAIDAR 12/07/2012

WILLIAM H TAYLOR 12/11/2012

# 4.3 Clinical Pharmacology Filing Memo

		Office of Clin	ical Di	across	ology			
Mar		Office of Clin				_		
Net	N DI	ug Applicatio				1		
		General Information	10B ADOU	t the Subm	15530 <u>11</u>		T-fi	
				Brand N		-	Information (b) (4)	
NDA Number		204426				_	***	
OCP Division	DCP			Generic :		_	NA / EE	
Medical Division	DRU	P		Drug Cla	155		Combination oral contraceptive (COC)	
OCP Reviewer	Cho	ngwoo Yu, Ph.D.		Indicatio	n(s)		Prevention of pregnancy	
OCP Team Leader	Myo	ng-Jin Kim, Pham	n.D.	Dosage F	orm		Soft gelatin capsules	
Secondary Reviewer	Myong-Jin Kim, Pharm.D.		Dosing Regimen			1 mg NA and 0.02 mg EE taken daily for 24 days followed by one ferrous fumarate soft gelatin capsule taken daily for 4 days		
Date of Submission	June	21, 2012		Route of	Administration		Oral	
Estimated Due Date of OCP Review	Febr	ruary 21, 2013		Sponsor			Warner Chilcott Company, LLC	
PDUFA Due Date	Apri	21, 2013		Priority	Classification		Standard	
Division Due Date	Marc	sh 31, 2013						
	•	Clin. Pharm. and	Biophar	m. Inform	ation			
		"X" if included at filing	C" if included Number of		studies		Critical Comments If any	
STUDY TYPE								
Table of Contents present and sufficient locate reports, tables, data, etc.	to	X						
Tabular Listing of All Human Studies		X						
HPK Summary		X				_		
Labeling		X				_		
Reference Bioanalytical and Analytical Methods		X						
I. Clinical Pharmacology						<u> </u>		
Mass balance:						_		
Isozyme characterization:						<u> </u>		
Blood/plasma ratio:						$\vdash$		
Plasma protein binding:								
Pharmacokinetics (e.g., Phase I) -						$\vdash$		
Healthy Volunteers- single	doca:	x		1		DE	RO-00910	
single		^					10-10-210	
Patients-	JUNE.							
single	dose:							
multiple dose:								
Dose proportionality -								
fasting / non-fasting single	dose:							
fasting / non-fasting multiple								
Drug-drug Interaction studies -								
In-vivo effects on primary	drug:							
In-vivo effects of primary								
	-vitro:							
Subpopulation studies -								

ethnicity:								
gender:								
pediatrics:								
gerlatrics:								
renai impairment:								
hepatic Impairment:								
PD:								
Phase 1:								
Phase 2:								
Phase 3:								
PK/PD:								
Phase 1 and/or 2, proof of concept:								
Phase 1 and 2, proof of concept.  Phase 3 clinical trial:								
Population Analyses -								
PK:								
PD:								
II. Biopharmaceutics								
Absolute bioavaliability:								
Relative bioavallability -								
solution as reference:								
alternate formulation as reference:								
Bioequivalence studies -								
traditional design; single / multi dose:	X	1		PR-00810				
replicate design; single / multi dose:								
Food-drug Interaction studies:	X	1		PR-06011				
Dissolution:								
(IVIVC):								
Blo-wayler request based on BC\$								
BCS class								
III. Other CPB Studies								
Irritation and sensitization								
Genotype/phenotype studies:								
Chronopharmacokinetics								
Pediatric development plan								
Immunogenicity profile								
Thorough QT study								
Literature References		_						
Total Number of Studies		3						
	Othe	r comments						
			Comments					
QBR questions (key issues to be	<ol> <li>Establishment</li> </ol>	t of BE between	(b) (4) and Loestri	n <sup>®</sup> 24 Fe				
considered)	2. Evaluation of	food effect involving	(b) (4)					
	3. OSI inspection	n on clinical and bid	analytical sites fo	r the pivotal BE study				
			-	•				
	Acceptability of bioanalytical method validation and performance							
Other comments or information not	A formal OSI of	consult on clinical a	nd bioanalytical st	udy sites will be requested.				
Included above			,					

# Clinical Pharmacology Filing Memo

NDA:

204426 (b) (4) (1 mg norethindrone acetate [NA] and 0.02 mg ethinyl estradiol [EE]) Compound:

Sponsor:

8/16/2012 Date:

Reviewer: Chongwoo Yu, Ph.D.

### Introduction:

Warner Chilcott submitted New Drug Application (NDA) 204426 for 21, 2012 to seek an approval for prevention of pregnancy. (b) (4) is a new dosage form for oral contraception consisting 21, 2012 to seek an approval for prevention of pregnancy. formulation) containing 1 mg NA and 0.02 mg EE taken daily for 24 days of one soft gelatin capsule followed by one ferrous fumarate soft gelatin capsule formulation) taken daily for 4 days to facilitate a 28day regimen. The proposed regimen is the same as the approved regimen for Warner Chilcott's Loestrin® 24 Fe (NA and EE tablets, USP and ferrous fumarate tablets) which received approval as an oral contraceptive on February 17, 2006 under NDA 021871.

# Clinical Pharmacology Studies in this NDA

This application contains full reports of the following 3 studies including 2 studies that used the final to-be-marketed (TBM) formulation:

Table 1: Summary of Clinical Pharmacology Studies submitted to NDA 204426

Type of Study	Protocol Number / Report Number (eCTD section)	Study Objective(s)	Study Design and Type of Control	Test Product(s); Desage Regimen; Administration Route	Number of Subjects Enrolled/ Completed	Healthy Subjects or Diagnosis of Potients	Duration of Treatment	Study Status; Type of Esport
BA	PR-00810 / RR-06511 (5.3.1.2)	(b) (4) capsule (b) (4) capsule (b) (4) capsule (c) (d) capsule (c) (d) capsule (d) (d) (d) capsule (d)	Randomized single-dose (2-way) crossover	(b) (4) rappule (Formulation single capsule, oral  WC2051 tablet; single tablet; Oral	40 / 38 (38 evaluable for PK analysis)	Healthy female volunteers	3 single doses	Completed; Full
BA	PR-06011 / RR-04012 (5.3.1.1)	(b) (4) capsule (Formulation (b) (4) with food vs fasted	Randomized single-dose (2-way) crossover	(b) (4) aperale; sangle capsule with food or single capsule fasted; Oral	26 / 25 (24 evaluable for PK analysis)	Healthy female volunteers	2 single doses	Completed; Full
Bioavaila	bility Study - Alte	mate Formulation		(b) (4)				
BA	PR-00910 / RR-06611 (5.3.1.2)	(b) (4) capsule (Formularios (b) (4) yz WC2061 tablet	Randomized single-dose (2-way) crossover	(b) (4) Apen le (Formulation single capsule, ond WC2061 tablet; single tablet. Oral	40 / 39 (30 evaluable for PK analysis)	Healthy female volunteers	2 single doses	Completed; Full

BA: bioavailability; (b) (4) capsule: and WC2061 tablet: (Leastrin 24 Fe active tablet) contain 1.0 mg norethindrons acetate/ 0.020 mg ethinyl estradiol (b) (4) (Study PR-00910) is not being sought. Note that approval of Formulation

Drug Product Formulation:	
	(b) (4)

(b) (4) The unit dose composition for capsules is provided in Table 2: Table 2: The TBM Formulation (b) (4)

Formulation (b) (4)

Component mg/capsule % w/w

Norethindrone acetate USP<sup>1</sup> (b) (4)

Ethinyl estradiol USP<sup>1</sup>

Sesame oil NF
Linoleovl polyoxylgiveerides NF (b) (4)

Dehydrated alcohol USP

Soft gelatin capsule shell (b) (4)

Total

Absorption, Distribution, Metab Only single dose studies assessing the available information of Loest	BE and food effect were conducted using	(b) (4)	The Sponsor is proposing to	us
Drug-Drug Interactions:				

## Specific Populations:

No DDI studies were conducted with

Pediatric use: No pediatric studies were conducted. Pediatric waiver request is submitted in this NDA.

(b) (4)

Renal or hepatic impairment: No studies were conducted in patients with renal or hepatic impairments.

Bioanalytical Method Validation (b)(4)
Bioanalysis was conducted at (b)(4)
Bioanalysis was conducted at (b)(4)
Bioanalysis was conducted at (c)(4)
Bioanalysis was conducted at (b)(4)
Bioanalysis was conducted at (b)(4)
Bioanalysis was conducted at (b)(4)
Human plasma samples were analyzed using a gas chromatography-mass spectrometry (GC-MS) method for the simultaneous determination of norethindrone (NE) and EE.
In this method, the analytes were extracted from plasma into toluene. Extraction was followed by several clean-up steps, resulting in a final dichloromethane extract. After a two-step derivatization, 1–2 µL of the derivatized samples were injected for analysis. The GC-MS analysis was performed in the chemical ionization mode (negative ions) using ammonia as reagent gas. Incurred sample reanalysis (ISR) was conducted on approximately 5.3% and 5.0% of the study samples in the BE study (Study PR-00810) and food effect study (Study PR-06011), respectively. An Office of Scientific Investigation (OSI) consult requesting inspections of the clinical and bioanalytical sites of the pivotal BE study (Study PR-00810) will be requested.

### Recommendation:

The Office of Clinical Pharmacology/Division of Clinical Pharmacology 3 finds that the Clinical Pharmacology section for NDA 204426 is fileable.

Comments for the Sponsor:

None

/s/

.....

This is a representation of an electronic record that was signed electronically and this page is the manifestation of the electronic signature.

-----

CHONGWOO YU 08/16/2012

MYONG JIN KIM 08/16/2012 MYONG JIN KIM 01/10/2013 I concur.